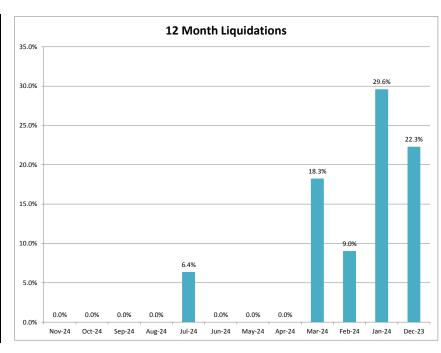
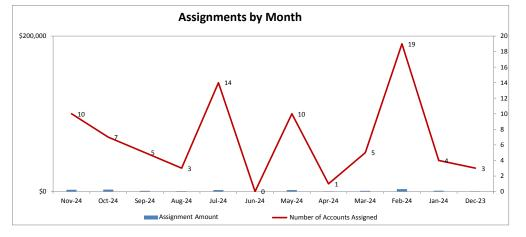
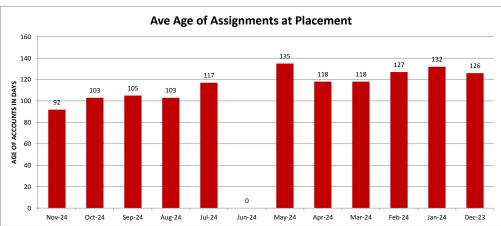
MINEOLA UTILITIES - 037324-2



Client Monthly History Analysis										
Month	Assaunts Assistant	Assigned America	Assign Average Rel	Current Collected	Collected ToDate	Liquidity	Accounts Cancelled	Cancelled	Number PIF	Ave
Nov-24	Accounts Assigned 10	Assigned Amount \$2,344.69	Assign Average Bal \$234.47	\$0.00	\$0.00	0.0%	0	Amount \$0.00	1	Age 92
Oct-24	7	\$2,614.81	\$373.54	\$0.00	\$0.00	0.0%	0	\$0.00		
Sep-24	5	\$834.46	\$166.89	\$0.00	\$0.00	0.0%	0	\$0.00		
Aug-24	3	\$561.80	\$187.27	\$0.00	\$0.00	0.0%	0	\$0.00		
Jul-24	14	\$1.942.48	\$138.75	\$0.00	\$123.93	6.4%	1	\$85.76		
Jun-24	0	\$0.00	\$0.00	\$0.00	\$0.00	0.0%	0	\$0.00		
May-24	10	\$1,895.10	\$189.51	\$0.00	\$0.00	0.0%	0	\$0.00	_	-
Apr-24	1	\$170.62	\$170.62	\$0.00	\$0.00	0.0%	0	\$0.00		
Mar-24	5	\$817.67	\$163.53	\$0.00	\$149.27	18.3%	0	\$0.00	_	
Feb-24	19	\$3,194.25	\$168.12	\$0.00	\$288.62	9.0%	0	\$0.00		
Jan-24	4	\$1,077.47	\$269.37	\$0.00	\$318.92	29.6%	0	\$0.00) 1	1 132
Dec-23	3	\$329.37	\$109.79	\$0.00	\$73.43	22.3%	0	\$0.00	1	1 126
Nov-23	9	\$2,921.17	\$324.57	\$0.00	\$114.97	3.9%	0	\$0.00	1	1 125
Oct-23	8	\$915.41	\$114.43	\$0.00	\$0.00	0.0%	0	\$0.00	0	120
Sep-23	2	\$250.71	\$125.36	\$0.00	\$0.00	0.0%	0	\$0.00	0	121
Aug-23	8	\$1,435.53	\$179.44	\$0.00	\$0.00	0.0%	0	\$0.00	0	117
Jul-23	9	\$1,052.34	\$116.93	\$0.00	\$100.78	9.6%	0	\$0.00	1	135
Jun-23	7	\$924.73	\$132.10	\$0.00	\$504.09	54.5%	0	\$0.00) 4	140
May-23	0	\$0.00	\$0.00	\$0.00	\$0.00	0.0%	0	\$0.00	0	0
Apr-23	3	\$354.63	\$118.21	\$0.00	\$0.00	0.0%	0	\$0.00	0	129
Mar-23	3	\$636.85	\$212.28	\$0.00	\$0.00	0.0%	0	\$0.00	0	127
Feb-23	4	\$459.98	\$115.00	\$0.00	\$103.30	22.5%	0	\$0.00	1	1 119
Jan-23	14	\$2,098.35	\$149.88	\$0.00	\$84.94	4.1%	0	\$0.00	1	1 123
Previous	734	\$137,276.93	\$187.03	\$0.00	\$19,384.70	14.1%	4	\$3,119.30	123	344
	=====	======	======	======	======		====	======		
Total	882	\$164,109.35	\$186.07	\$0.00	\$21,246.95	13.0%	5	\$3,205.06	138	307







Date: November 29, 2024